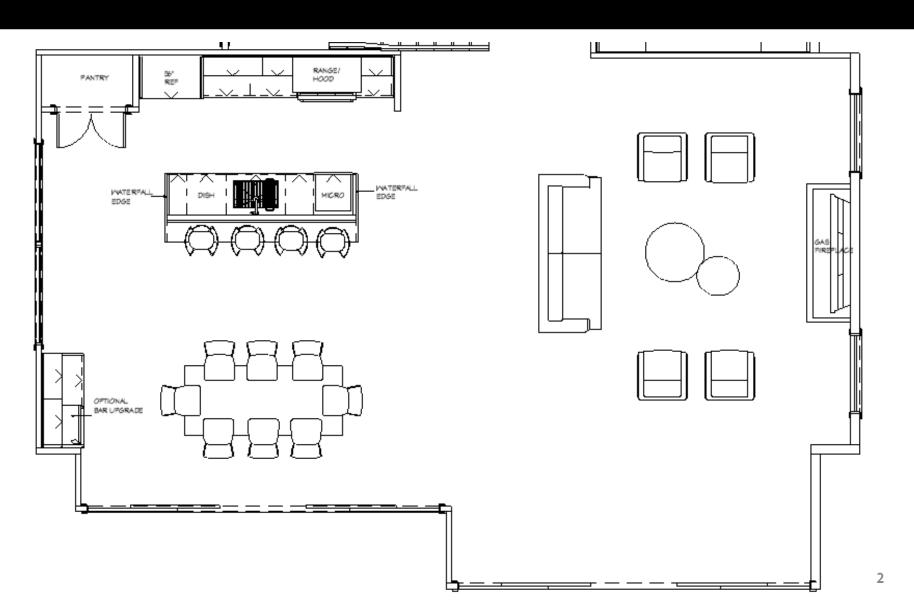


SINGLE FAMILY INTERIOR FINISH SELECTIONS

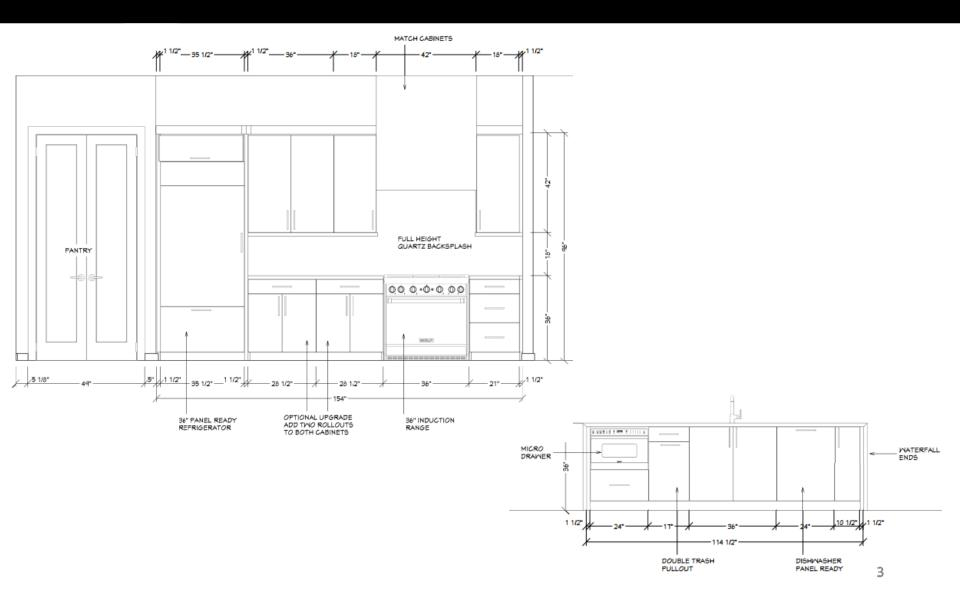


HIGHLANDS RIVERFRONT DESIGN PACKAGES HAVE BEEN EXCLUSIVELY SELECTED BY CORE PROJECT STUDIOS AND ARE THE PROPERTY OF CORE PROJECT STUDIOS. REUSE OR REPRODUCTION IS PROHIBITED WITHOUT WRITTEN CONSENT OF DESIGNER. SELECTIONS SUBJECT TO CHANGE BASED ON AVAILIBILTY

HIGHLANDS RIVERFRONT SINGLE FAMILY MAIN LIVING AREA



HIGHLANDS RIVERFRONT SINGLE FAMILY MAIN LIVING AREA



HIGHLANDS RIVERFRONT SINGLE FAMILY MAIN LIVING AREA STANDARD APPLIANCES



36" BUILT IN REFRIGERATOR PANEL READY



24" MICROWAVE DRAWER STAINLESS



36" INDUCTION RANGE STAINLESS



24" DISHWASHER PANEL READY



40" HOOD LINER
WARPPED TO MATCH CABINETS



24" BEVERAGE CENTER PANEL READY

HIGHLANDS RIVERFRONT SINGLE FAMILY MAIN LIVING AREA OPTION 1



SCHEUCHER OAK COUNTRY LACOSTE



PAINTED WHITE SLAB



QUARTZ SURROUND HANSTONE YORKVILLE



Kohler Crue Pull-down Matte Black Finish





Kohler Cairn Double Bowl Matte Black Finish

HIGHLANDS RIVERFRONT SINGLE FAMILY MAIN LIVING AREA OPTION 2



SCHEUCHER OAK COUNTRY **PERLA**



ALDER VENEER SLAB **EBONY OR ESPRESSO**



Kohler Purist Semi-Pro



HANSTONE QUARTZ CALACATTA EXTRA 3CM **EASED EDGE**





KAI BLACK

Vibrant Stainless Finish



EMTEK EDGE PULL 6" Flat Black Finish



METAL SURROUND

HIGHLANDS RIVERFRONT SINGLE FAMILY MAIN LIVING AREA **OPTION 3**



SCHEUCHER OAK COUNTRY **BIANCA**





HANSTONE QUARTZ MERCER 3CM EASED EDGE



GREYSON BRUSHED NICKEL



QUARTZ SURROUND HANSTONE UPTOWN GRAY LEATHER



CLARKE POLISHED NICKEL

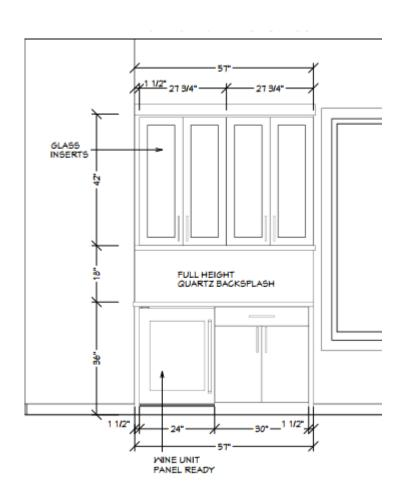


Kohler Grase Pull-down Vibrant Stainless Finish



Stainless

HIGHLANDS RIVERFRONT SINGLE FAMILY MAIN LIVING AREA AVAILABLE UPGRADE OPTIONS



ADD BUILT IN BAR TO DINING AREA WITH PANEL READY WINE UNIT FINISHES TO MATCH KITCHEN



HIGHLANDS RIVERFRONT SINGLE FAMILY MAIN LIVING AREA **AVAILABLE UPGRADE OPTIONS**



ADD 4 ROLLOUTS TO BASE CABINETS NEXT TO RANGE

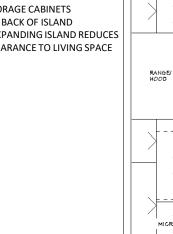


ADD INSTA-HOT FAUCET Satin Nickel Finish

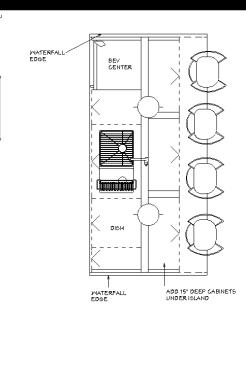


ADD INSTA-HOT FAUCET Matte Black Finish





ADD 15" DEEP STORAGE CABINETS ON BACK OF ISLAND *EXPANDING ISLAND REDUCES CLEARANCE TO LIVING SPACE





ADD POT FILLER Vibrant Stainless Finish



ADD POT FILLER Matte Black Finish



36" DUAL FUEL RANGE WITH 6 BURNERS



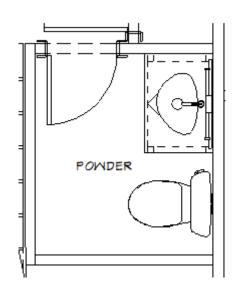
48" DUAL FUEL RANGE WITH 6 BURNERS AND GRIDDLE WITH MATCHING HOOD LINER

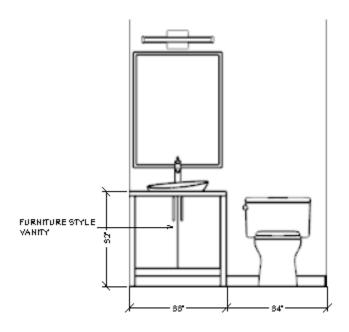


36" REF.

RECLAIMED WOOD FLOORING

HIGHLANDS RIVERFRONT SINGLE FAMILY POWDER BATH





HIGHLANDS RIVERFRONT SINGLE FAMILY TOILETS ALL BATHROOMS



KOHLER BETELLO WHITE FINISH

TRIP LEVER TO MATCH BATHROOM FINISH




KOHLER BETELLO BRUSHED NICKEL FINISH



KOHLER BETELLO MATTE BLACK FINISH

HIGHLANDS RIVERFRONT SINGLE FAMILY POWDER BATH OPTION 1



PAINTED WHITE SLAB

Polished Chrome Finish





HANSTONE QUARTZ AWAKEN 3CM EASED EDGE



KOHLER BRAZEN White Finish



FILMORE CHROME/BLACK



FEISS KIT POLISHED NICKEL



KOHLER PURIST Polished Chrome Finish



KOHLER PURIST Polished Chrome Finish

HIGHLANDS RIVERFRONT SINGLE FAMILY **POWDER BATH** OPTION 2



EMTEK WARWICK T KNOB Flat Black Finish

ALDER VENEER SLAB **EBONY OR ESPRESSO**

KOHLER PARALLEL TALL

Matte Black Finish



HANSTONE QUARTZ



DRIFT 3CM **EASED EDGE**



KOHLER VEIL White Finish



CAPITAL BLACK



FRAMED BLACK/BRASS





KOHLER PARALLEL Matte Black Finish



KOHLER PARALLEL Matte Black Finish

HIGHLANDS RIVERFRONT SINGLE FAMILY POWDER BATH OPTION 3



HANSTONE QUARTZ CALACATTA VENATO 3CM EASED EDGE



KOHLER AVID TALL Brushed Nickel Finish



KOHLER DERRING Translucent White Finish



LANGFORD SATIN NICKEL



HENDRIK BRUSHED NICKEL

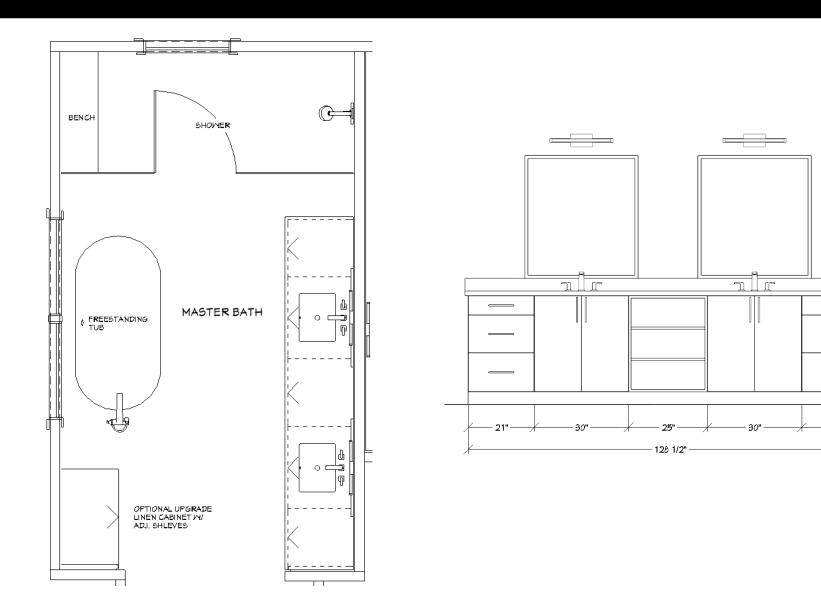


KOHLER AVID Brushed Nickel Finish



KOHLER AVID Brushed Nickel Finish

HIGHLANDS RIVERFRONT SINGLE FAMILY PRIMARY BATH



1 1/2"

15

HIGHLANDS RIVERFRONT SINGLE FAMILY PRIMARY BATH OPTION 1



PAINTED WHITE SLAB



GENEVA POLISHED NICKEL QTY OF 2



KOHLER LADENA QTY OF 2 White Finish



KOHLER PURIST WIDESPREAD QTY OF 2 Polished Chrome Finish



FLOOR TILE **HOME TURF BIANCO 12X24** PAN 2X2 MOSAIC **GROUT BLEACHED WOOD**



SHOWER WALL TILE SPICES VANILLA BEAN 8X24 **GROUT BRIGHT WHITE**



ACCENT TILE **REALSTONE LURE MOSAIC 12X12 GROUT BRIGHT WHITE**



KOHLER PURIST - Polished Chrome Finish



KOHLER HOTEL Polished Chrome Finish



KOHLER PURIST Polished Chrome Finish

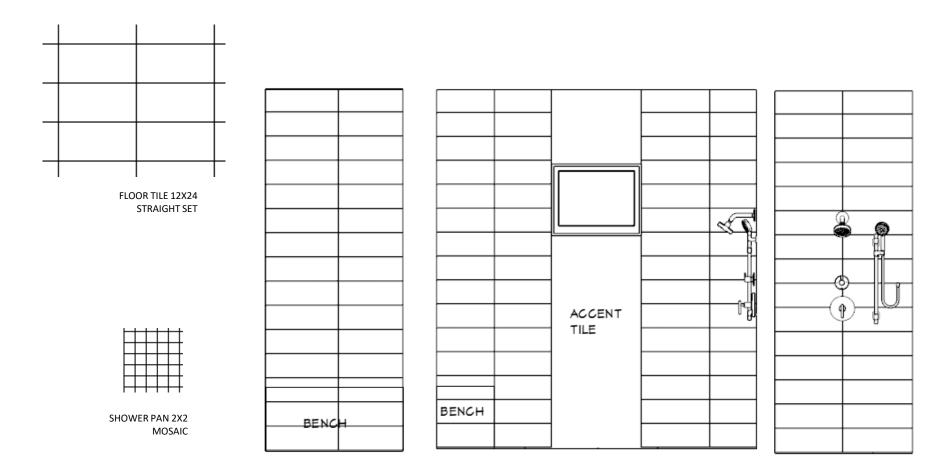


KOHLER PURIST

Polished Chrome Finish

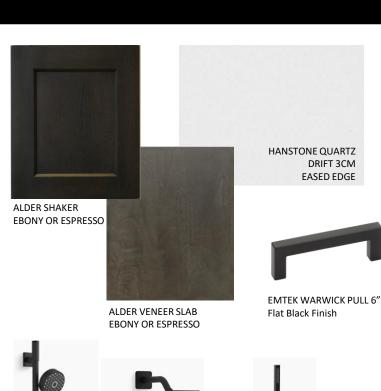
WYNDHAM REBECCA 60" White/Polished Chrome Finish

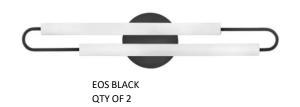
HIGHLANDS RIVERFRONT SINGLE FAMILY PRIMARY BATH OPTION 1 TILE LAYOUT



^{***}SCHLUTER TRIM AND PURE CORNER SHELVES TO MATCH PLUMBING FIXTURE FINISH

HIGHLANDS RIVERFRONT SINGLE FAMILY PRIMARY BATH OPTION 2







FLOOR TILE **BASALTINE LIGHT GRAY 12X24** PAN 2X2 MOSAIC **GROUT GRAYSTONE**












KOHLER PARALLEL - Matte Black Finish



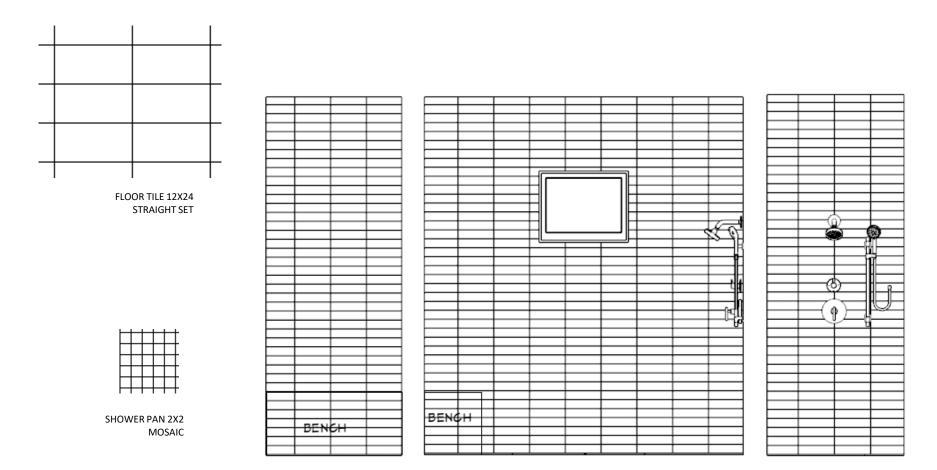
Matte Black Finish

KOHLER AWAKEN

Matte Black Finish




HIGHLANDS RIVERFRONT SINGLE FAMILY PRIMARY BATH OPTION 2 TILE LAYOUT



^{***}SCHLUTER TRIM AND PURE CORNER SHELVES TO MATCH PLUMBING FIXTURE FINISH

HIGHLANDS RIVERFRONT SINGLE FAMILY PRIMARY BATH **OPTION 3**





FUSION BRUSHED NICKEL FSN-8625-WEVE-NCKL QTY OF 2

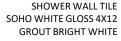


FLOOR TILE PORTUGAL VELHO WHITE UPS 12X24 PAN 2X2 MOSAIC **GROUT BLEACHED WOOD**



KOHLER ARCHER QTY OF 2 White Finish

KOHLER AVID WIDESPREAD QTY OF 2 Brushed Nickel Finish





ACCENT TILE **ELYSIUM CHEVRON BLUE 8X12 GROUT BRIGHT WHITE**



KOHLER FORTE Brushed Nickel Finish



KOHLER AVID/FORTE **Brushed Nickel Finish**



Brushed Nickel

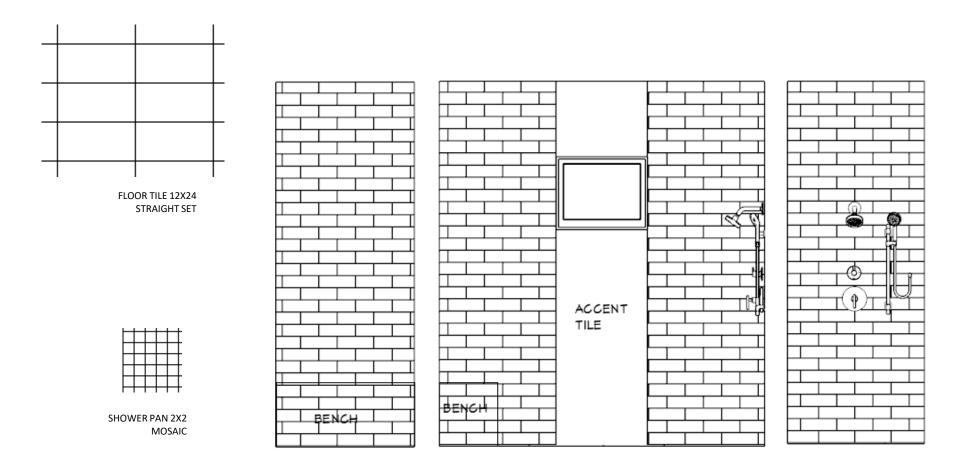
Finish

White/Nickel Finish



KOHLER AVID - Brushed Nickel Finish

HIGHLANDS RIVERFRONT SINGLE FAMILY PRIMARY BATH OPTION 3 TILE LAYOUT

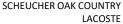


^{***}SCHLUTER TRIM AND PURE CORNER SHELVES TO MATCH PLUMBING FIXTURE FINISH

HIGHLANDS RIVERFRONT SINGLE FAMILY **PRIMARY SUITE AVAILABLE UPGRADE OPTIONS**

UPGRADE TO WOOD FLOORING PRIMARY BEDROOM AND CLOSET STANDARD OR RECLAIMED OPTIONS



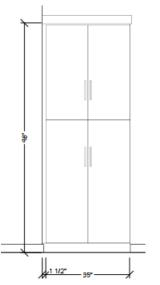




PERLA



SCHEUCHER OAK COUNTRY **BIANCA**





ADD LINEN CABINET TO PRIMARY BATH

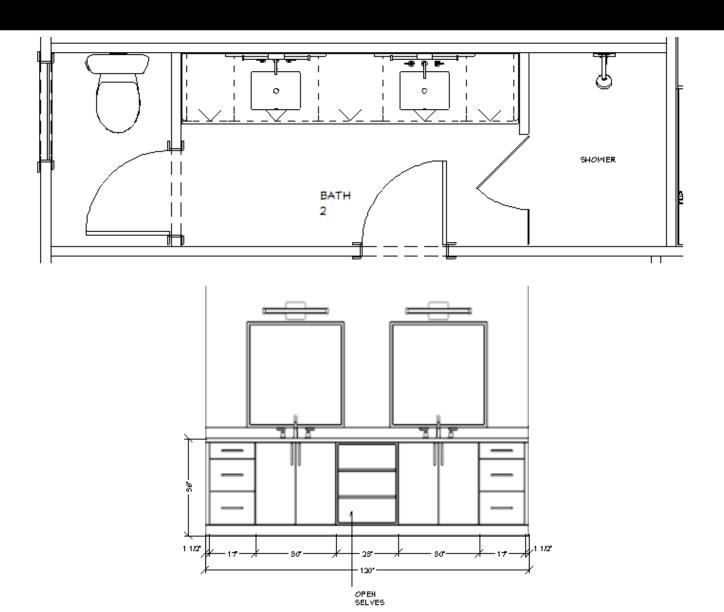
> **ADD STEAM SHOWER** *COST WILL VARY DEPENDING ON TILE SELECTION



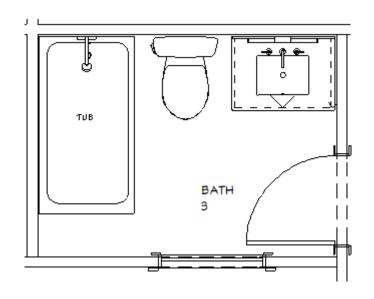


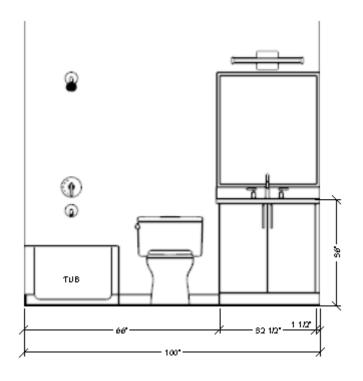
ADD BIDET TOILET SEAT

HIGHLANDS RIVERFRONT SINGLE FAMILY GUEST BATH 2

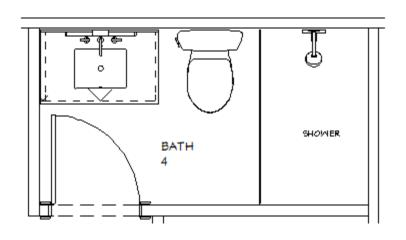


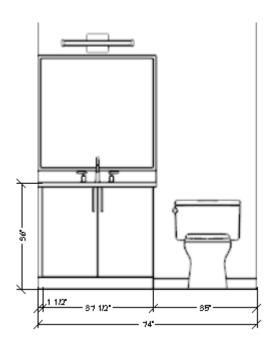
HIGHLANDS RIVERFRONT SINGLE FAMILY GUEST BATH 3



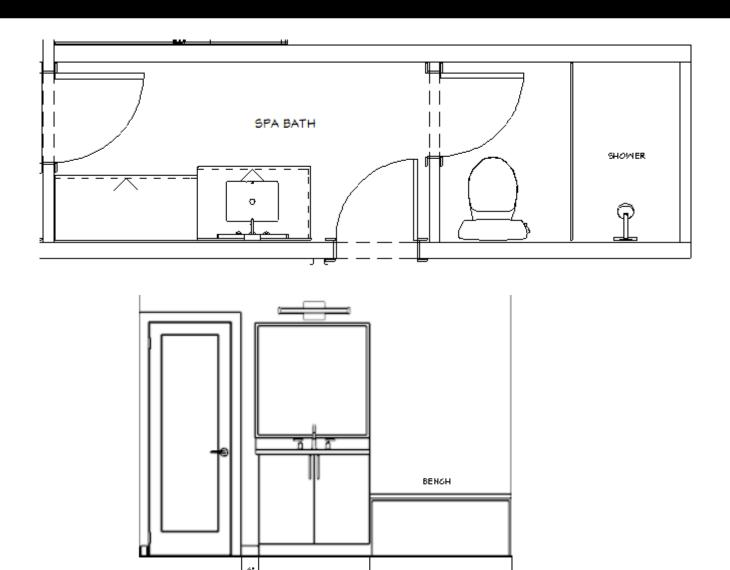


HIGHLANDS RIVERFRONT SINGLE FAMILY GUEST BATH 4





HIGHLANDS RIVERFRONT SINGLE FAMILY SPA BATH



HIGHLANDS RIVERFRONT SINGLE FAMILY ALL GUEST BATHS OPTION 1



PAINTED WHITE SLAB

KOHLER PURIST

Polished Chrome Finish

QTY OF 1



KOHLER PURIST QTY OF 3 Polished Chrome Finish





EMTEK FREESTONE PULL 6" Polished Chrome Finish



KOHLER LADENA QTY OF 5 White Finish



SITKA ALCOVE TUB 60X30 QTY OF 1 CONFIRM DRAIN LOCATION White/Chrome Finish



RILEY POLISHED NICKEL QTY OF 5



KOHLER PURIST SINGLE QTY OF 5 Polished Chrome Finish

SHOWER WALL TILE SHADES 2.0 FROST UPS 6X24 GROUT SNOW WHITE

SHADES 2.0 FROST UPS 6X24

GROUT SNOW WHITE

FLOOR

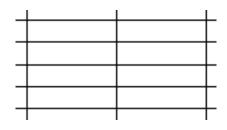


Polished Chrome Finish

ACCENT AND PAN TILE VANGUARD PENNY AZUL 12X12 SHEET GROUT TBD

27

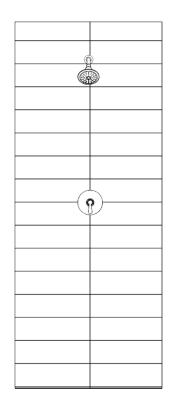
HIGHLANDS RIVERFRONT SINGLE FAMILY ALL GUEST BATHS OPTION 1 TILE LAYOUT



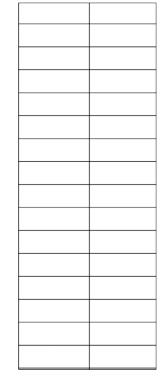
FLOOR TILE 6X24 STRAIGHT SET



MOSAIC







^{***}SCHLUTER TRIM AND PURE CORNER SHELVES TO MATCH PLUMBING FIXTURE FINISH

HIGHLANDS RIVERFRONT SINGLE FAMILY **ALL GUEST BATHS** OPTION 2



KOHLER PARALLEL

Finish

QTY OF 3 Matte Black

ALDER VENEER SLAB **EBONY OR ESPRESSO**



Finish





MELLER BLACK QTY OF 5



SHOWER PAN MULTIPLIER HEX GRAY MATTE **GROUT TBD**



ACCENT TILE **ASTORIA FLUTE STACKED 12X15 MANHATTAN SILK GROUT SNOW WHITE**



EMTEK WARWICK T KNOB Flat Black Finish



KOHLER VERTICYL QTY OF 5 White Finish

SITKA ALCOVE TUB 60X30

QTY OF 1 CONFIRM DRAIN

LOCATION White/Black

Finish



KOHLER PARALLEL SINGLE QTY OF 5 Matte Black Finish



SHOWER WALL TILE LAZY DAZE WHITE 12X24 **GROUT TBD**



KOHLER PARALLEL-

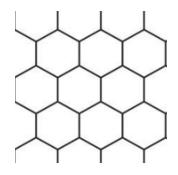


TERRA HEX ANTRACITE 8 ½ X 10 **GROUT TBD**




OTY OF 4 QTY OF 4 Matte Black Finish


HIGHLANDS RIVERFRONT SINGLE FAMILY ALL GUEST BATHS OPTION 2 TILE LAYOUT

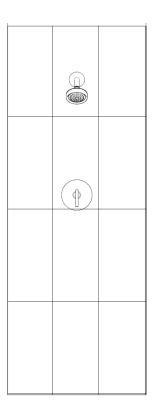


HEXAGON FLOOR









^{***}SCHLUTER TRIM AND PURE CORNER SHELVES TO MATCH PLUMBING FIXTURE FINISH

HIGHLANDS RIVERFRONT SINGLE FAMILY **ALL GUEST BATHS OPTION 3**



SMOKE



KOHLER AVID/FORTE QTY OF 3 **Brushed Nickel Finish**







CARSON SATIN NICKEL QTY OF 5



PAN TILE ZEN VITALITY MICA 12X12 GROUT BLEACHED WOOD



EMTEK TRAIL PULL 6" Satin Nickel Finish



KOHLER ARCHER QTY OF 5 White Finish



KOHLER AVID SINGLE QTY OF 5 **Brushed Nickel Finish**



SHOWER WALL TILE FEEL WHITE DECO BLEND 4X24 **GROUT SNOW WHITE**



KOHLER AVID/FORTE QTY OF 1 **Brushed Nickel Finish**



SITKA ALCOVE TUB 60X30 QTY OF 1 CONFIRM DRAIN LOCATION White/Nickel Finish

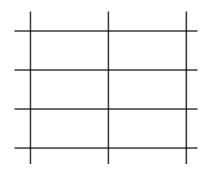


KOHLER AVID QTY OF 4 QTY OF 4 **Brushed Nickel Finish**




FLOOR TILE FEEL GRAY 12X24 **GROUT GRAYSTONE**


HIGHLANDS RIVERFRONT SINGLE FAMILY ALL GUEST BATHS OPTION 3 TILE LAYOUT




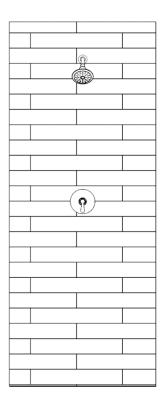
FLOOR TILE 12X24 STRAIGHT SET



SHOWER PAN PEBBLE MOSAIC







^{***}SCHLUTER TRIM AND PURE CORNER SHELVES TO MATCH PLUMBING FIXTURE FINISH

HIGHLANDS RIVERFRONT SINGLE FAMILY GUEST BEDROOMS AVAILABLE UPGRADE OPTIONS

UPGRADE TO WOOD FLOORING - STANDARD OR RECLAIMED OPTIONS

SECONDARY BEDROOMS/CLOSETS STUDY/FLEX ROOM



SCHEUCHER OAK COUNTRY LACOSTE



SCHEUCHER OAK COUNTRY
PERLA

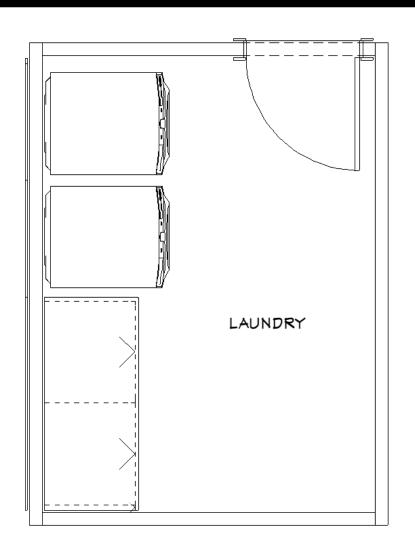


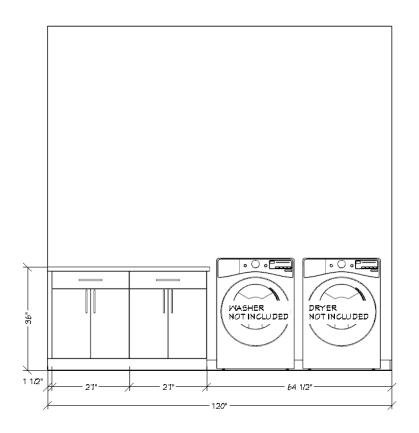
SCHEUCHER OAK COUNTRY BIANCA



RECLAIMED

HIGHLANDS RIVERFRONT SINGLE FAMILY LAUNDRY





HIGHLANDS RIVERFRONT SINGLE FAMILY LAUNDRY OPTION 1



PAINTED WHITE SLAB



HANSTONE QUARTZ AWAKEN 3CM EASED EDGE



EMTEK FREESTONE PULL 6" Polished Chrome Finish

HIGHLANDS RIVERFRONT SINGLE FAMILY LAUNDRY OPTION 2



ALDER VENEER SLAB EBONY OR ESPRESSO



HANSTONE QUARTZ DRIFT 3CM EASED EDGE



EMTEK WARWICK T KNOB Flat Black Finish

HIGHLANDS RIVERFRONT SINGLE FAMILY LAUNDRY OPTION 3



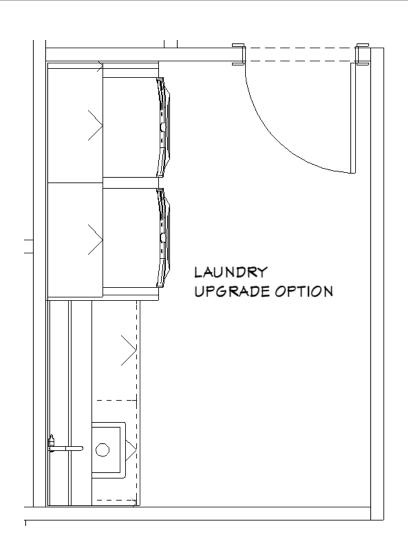
ALDER VENEER SLAB SMOKE

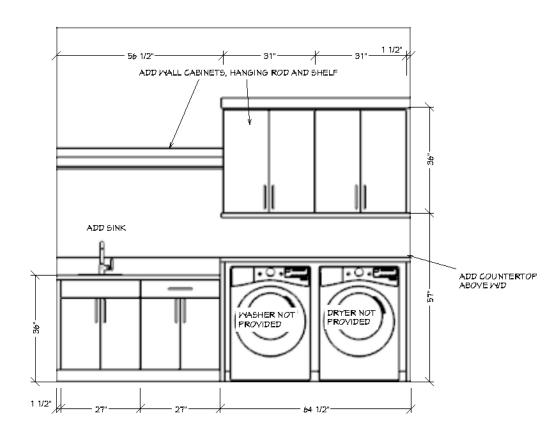


HANSTONE QUARTZ CALACATTA VENATO 3CM EASED EDGE



EMTEK TRAIL PULL 6" Satin Nickel Finish





ADD SINK, WALL CABINETS, FLOATING SHELF AND COUNTERTOP ABOVE OWNER SUPPLIED WASHER/DRYER



KOHLER SIMPLICE LAUNDRY FACUET POLISHED CHROME



KOHLER SIMPLICE LAUNDRY FACUET MATTE BLACK

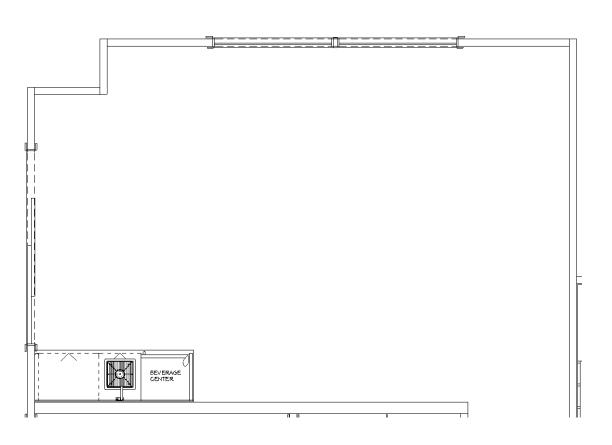


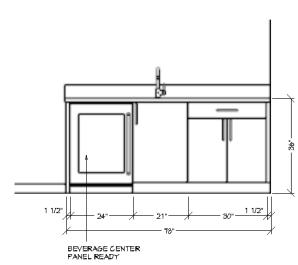
KOHLER CAIRN UTILITY
MATTE WHITE



KOHLER SIMPLICE LAUNDRY FACUET VIBRANT STAINLESS

HIGHLANDS RIVERFRONT SINGLE FAMILY LOWER LEVEL FAMILY ROOM






HIGHLANDS RIVERFRONT SINGLE FAMILY LOWER LEVEL FAMILY ROOM OPTION 1



PAINTED WHITE SLAB



HANSTONE QUARTZ EMBRACE 3CM EASED EDGE



Kohler Crue Bar Matte Black Finish





Kohler Cairn Bar Matte Black Finish

HIGHLANDS RIVERFRONT SINGLE FAMILY LOWER LEVEL FAMILY ROOM OPTION 2



HANSTONE QUARTZ CALACATTA EXTRA 3CM EASED EDGE



Kohler Purist Bar Vibrant Stainless Finish





Kohler Strive Bar Stainless

HIGHLANDS RIVERFRONT SINGLE FAMILY LOWER LEVEL FAMILY ROOM OPTION 1





HANSTONE QUARTZ MERCER 3CM EASED EDGE



Kohler Grase Bar Vibrant Stainless Finish

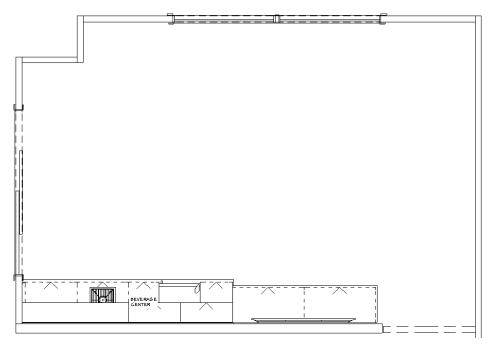


EMTEK FREESTONE PULL 6" Satin Nickel Finish



Kohler Strive Vault Stainless

HIGHLANDS RIVERFRONT SINGLE FAMILY LOWER LEVEL FAMILY ROOM AVAILABLE UPGRADE OPTIONS



30 1/2"

30 1/2"

ADD FULL HEIGHT
GUARTZ BACKSPLASH

TO' TY SIZE SHOWN

ADD STORAGE BENCHES
UNDER TY

ADD STORAGE BENCHES

BEVERAGE CENTER
PANEL READY

ADD DUBLE
TRASH PULLOUT

ADD CABINETS, FLOATING SHELVES, BENCH STORAGE AND FULL HEIGHT QUARTZ BACKSPLASH

UPGRADE TO WOOD FLOORING - STANDARD OR RECLAIMED OPTIONS







SCHEUCHER OAK COUNTRY SCHEUCHER OAK COUNTRY LACOSTE PERLA

SCHEUCHER OAK COUNTRY BIANCA

RECLAIMED

44

HIGHLANDS RIVERFRONT SINGLE FAMILY COMMON AREAS OPTION 1



MUDROOM, LAUNDRY, ENTRY AND POWDER FLOOR TILE
BASALTINE DARK GRAY UPS 12X24
STRAIGHT SET
GROUT TRUFFLE



CARPET – ALL BEDROOMS AND FAMILY ROOM
LAVISH LINEN
WALL STREET



EMTEK MYLES LEVER SQUARE ROSETTE POLISHED CHROME FINISH





KNOTTY ALDER INTERIOR DOORS WITH SHALER PROFILE DOORS AND TRIM STAINED TO COMPLEMENT KITCHEN CABINETS

HIGHLANDS RIVERFRONT SINGLE FAMILY COMMON AREAS OPTION 2



MUDROOM AND LAUNDRY FLOOR TILE NOTORIOUS SUSPENSE UPS 12X24 STRAIGHT SET GROUT WALNUT



CARPET - ALL BEDROOMS AND FAMILY ROOM



EMTEK FREESTONE LEVER MODERN RECTANGLE ROSETTE MATTE BLACK FINISH





HIGHLANDS RIVERFRONT SINGLE FAMILY COMMON AREAS OPTION 3



MUDROOM AND LAUNDRY FLOOR TILE FEEL WHITE 12X24 STRAIGHT SET GROUT SNOW WHITE

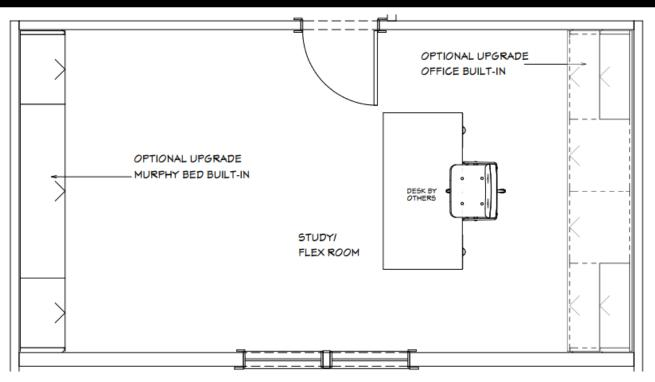


CARPET – ALL BEDROOMS AND FAMILY ROOM LAVISH LINEN UPTOWN TAUPE



HIGHLANDS RIVERFRONT SINGLE FAMILY PAINT COLOR SUGGESTIONS

GOSSAMER VEIL SW 9165	MINDFUL GRAY SW 7016
SW 9165	SW 7016
SNOWBOUND SW 7004	AGREEABLE GRAY SW 7029



UPGRADE TO WOOD FLOORING - STANDARD OR RECLAIMED OPTIONS



SCHEUCHER OAK COUNTRY LACOSTE



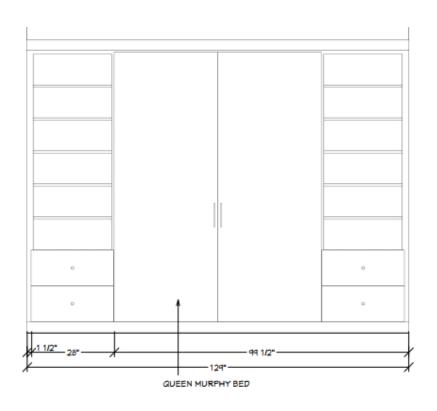
SCHEUCHER OAK COUNTRY
PERLA



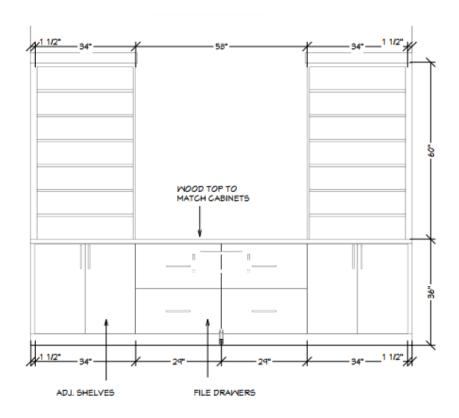
SCHEUCHER OAK COUNTRY BIANCA



RECLAIMED



ADD BUILT-IN MURPHY BED, BOOKSHELVES AND DRAWERS. COST DOES NOT INCLUDE MATTRESS



ADD CABINETS, BOOKSHELVES, FILE DRAWERS AND WOOD COUNTERTOP

HIGHLANDS RIVERFRONT SINGLE FAMILY STUDY OPTION 1





HANSTONE QUARTZ AWAKEN 3CM EASED EDGE



EMTEK FREESTONE PULL 6" Polished Chrome Finish

HIGHLANDS RIVERFRONT SINGLE FAMILY STUDY OPTION 2



ALDER VENEER SLAB EBONY OR ESPRESSO



HANSTONE QUARTZ DRIFT 3CM EASED EDGE



EMTEK WARWICK T KNOB Flat Black Finish

HIGHLANDS RIVERFRONT SINGLE FAMILY STUDY OPTION 3



ALDER VENEER SLAB SMOKE



HANSTONE QUARTZ CALACATTA VENATO 3CM EASED EDGE



EMTEK TRAIL PULL 6" Satin Nickel Finish

PATIO AVAILABLE UPGRADE OPTIONS



HOT TUB SELLER OPTION – HOTSPRINGS RHYTHM SPA 7' X 7' Includes hot tub in standard color scheme, cover and cover lifter, installation, electrical provisions, permit fees, and crane fees

HOT TUB – BUYER OPTION

Buyer provides their own hot tub, installation, accessories and crane. Includes Coordination fee, electric breaker and connection fee only



TAVOLA 8 FIRE TABLE



ADD TWO ELECTRIC PATIO HEATERS





GARAGE FLOOR EPOXY COATING

This treatment is applied to the garage floor to give extra durability, slip resistance, and to make garage floor cleanup easier. Multiple color options are available.

IN-WALL HUMIDIFIER

Aprilaire 600 is a self-contained, through-wall evaporative humidification system providing optimum relative humidity throughout the winter, when ambient humidity is lowest. This system is designed specifically for homes using high-efficiency heating systems, like in-floor radiant heat, that do not utilize ductwork. The unit is plumbed into the home's domestic water system and does not require re-filling, in contrast to a standalone humidifier, adding up to 13 gallons of moisture to the air per day.

ADD FLO BY MOEN WHOLE HOUSE SMART WATER MONITOR AND SHUTOFF

The Flo Smart Water Monitor and Shutoff is a revolutionary smart home water security system that features a suite of products to protect your home from water damage and leaks. The Flo Smart Water Monitor and Shutoff monitors your entire water supply system for leaks and vulnerabilities.

ADD KEYED LOCK TO ANY INTERIOR SWING DOOR

The owner may select to add a keyed lock to any interior swing door closet to create an "owner's closet." This is useful should the owner choose to rent the property in the future and wish to keep some closet space off-limits to potential guests.

ADD OWNER'S STORAGE CLOSET TO GARAGE

The garages planned in the Highlands Riverfront duplex homes allow for a locking, single door closet to be built-in to the garage during construction. As a standard, the closet does not feature built-in shelving to allow for storage of tall items, like skis or snowboards.

PAINTED ACCENT WALL OR DIFFERENT CEILING COLOR

The owner may request a painted accent wall or differing ceiling color, to be determined during the interior finish selection process. The upgrade fee is assessed on a per-instance basis, meaning that each additional accent wall or differing ceiling color is an additional selection.

PAINTED BASEBOARD AND CASING

Painted baseboard and casing throughout home to match wall color selection. Door slabs and window jambs will be stained

55



ALTITUDE CONTROL SYSTEM

The OxySpace oxygen enrichment system works by capturing oxygen from the ambient air and redistributing it to various locations inside your home, eliminating the need for pressurized oxygen tanksto help overcome the effects of high altitude. The system is custom designed to increase the amount of oxygen in a given room, simulating a lower elevation. The machines shown below are installed in the garage, and the enriched air is fed to small, discreet outlets in the designated rooms. Dimensions: 24"x24"x17". The number of units required will depend on the number of rooms that will have oxygen enrichment.

Additional information is available at altsol.com

SOLAR PV AND/OR POWER BACK-UP SYSTEM

Buyer will work direct with provider for purchase of system and seller will charge a coordination fee

*CHANGES TO ELECTRICAL SPECIFICATIONS MAY REQUIRE UPGRADES TO THE HOME'S ELECTRICAL SERVICE

ADDITIONAL RECESSED LIGHT, PROVISION FOR SURFACE-MOUNTED FIXTURE OR POWER OUTLET

At your request we will be happy to add an additional recessed can light, power outlet beyond our standards, or a provision for a surface-mounted fixture such as a chandelier or pendant light, to be installed by owner after closing. Your election of this upgrade option must be provided prior to the finish selection deadline.

UPGRADE EXISTING OUTLET TO USB EQUIPPED OUTLET

Any non-GFI outlet can be equipped with USB charging capability at your request. This eliminates the need for a wall charger, allowing the user to plug any USB-compatible device directly into the wall outlet utilizing the appropriate charging cable.

ADD SECOND 220V OUTLET IN GARAGE FOR AN ADDITIONAL ELECTRIC VEHICLE CHARGER

One EV outlet is included in the standard finish for the home.

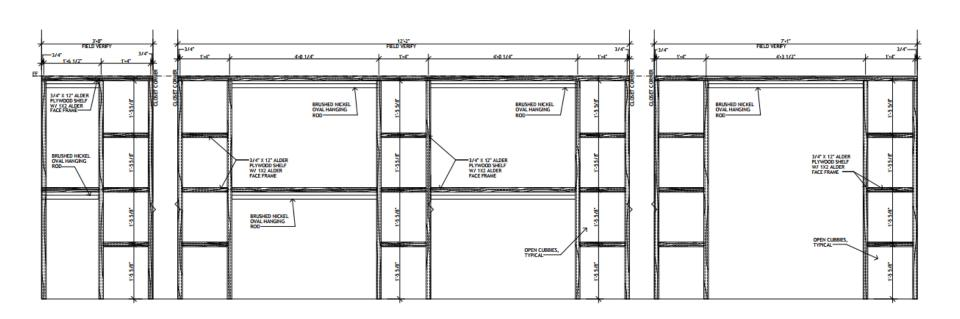
ADD 110V FLOOR OUTLET

Cannot be added after foundation slab is poured

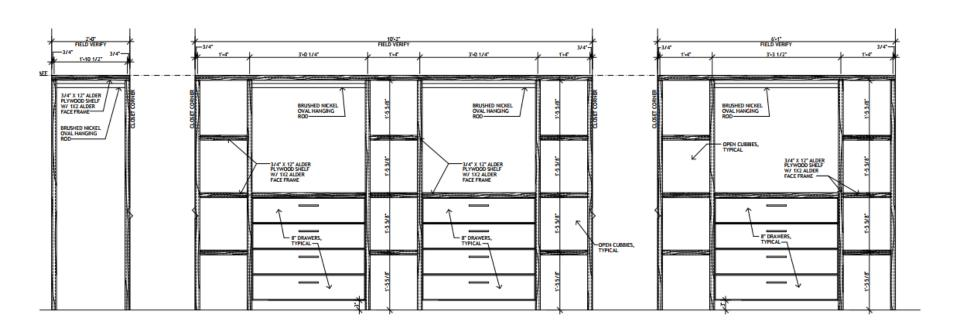
*CHANGES TO ELECTRICAL SPECIFICATIONS MAY REQUIRE UPGRADES TO THE HOME'S ELECTRICAL SERVICE

All upgrades represent changes to the scope of work and will consequently extend the completion deadline of the home. All offerings are subject to change based on supplier pricing and availability and are subject to an 18% Developer's fee per contract terms. Final pricing will be verified prior to the approval of any upgrade requests. The upgrades listed are inclusive of additional permits and Developer's fee. All upgrade requests must be submitted by the finish selection deadline. No further upgrades or changes can be accommodated after that time.

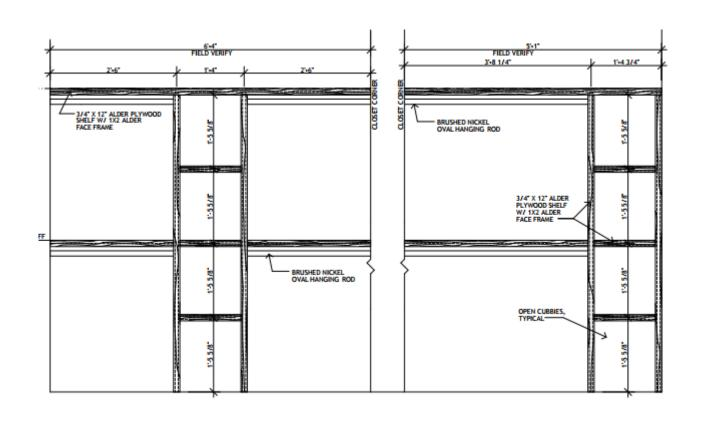
CLOSET UPGRADES – PRIMARY OPTION 1 STANDARD CONFIGURATION IS A SINGLE ROD AND SHELF



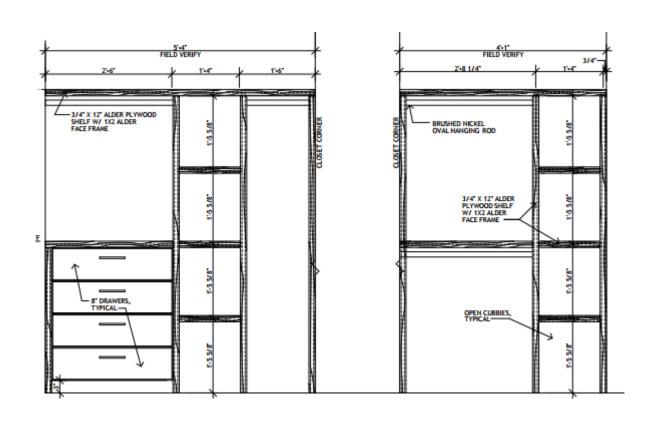
CLOSET UPGRADES – PRIMARY OPTION 2 STANDARD CONFIGURATION IS A SINGLE ROD AND SHELF



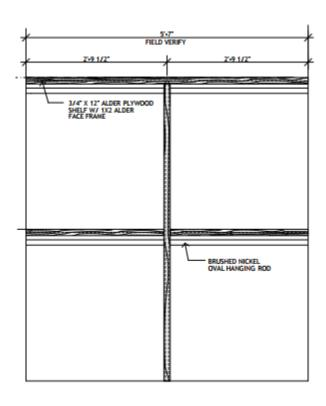
CLOSET UPGRADES – MINI PRIMARY OPTION 1 STANDARD CONFIGURATION IS A SINGLE ROD AND SHELF



CLOSET UPGRADES – MINI PRIMARY OPTION 2 STANDARD CONFIGURATION IS A SINGLE ROD AND SHELF



CLOSET UPGRADES – BEDROOM 3 AND 4 OPTION 1 STANDARD CONFIGURATION IS A SINGLE ROD AND SHELF



CLOSET UPGRADES – BEDROOM 3 AND 4 OPTION 2 STANDARD CONFIGURATION IS A SINGLE ROD AND SHELF

